

## Foreword

In Every band or ensemble, the drummer is called upon to give that group a Solid rythmic foundation. Therefore it is important that every drummer have Excellent music reading skills. The goal of this book is to first introduce basic Music reading skills and then to explore many of the most common syncopation rythms found in today's music.

Here are some suggestions on how to practice the rythms and exercices found on this book:

1.Count out loud. This is a must in order to become a good reader.

2.Practice at various tempos from slow to fast.

- 3. Work on incorporating the syncopated rythms you learn in this book around the full drumset (toms, cymbals, hi-hat, etc.).
- 4. Devote some of your practice tim to playing with a metronome

Remember, there is no substitute for a good teacher

Since its publication, many drummers have asked me how I was inspired to write this book. I was teaching drums, giving 85 half-hour lessons each week with about 55 students. Monday to Friday.

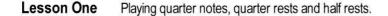
First I would lesson to the student's last lesson and then write, demonstrate ,explain and play with them on their new lesson.

I then wrote all that stuff and made copies. I was carefull to protect my original work from plagiarism until I recieved an official copiright from Washington, D.C. I published it in 1958 and now it's in your hands/pc.

## Contents

Note-Reading Rhythms/Exercises	Syncopation
Lesson One Playing quarter notes, quarter rests and half rests 4 16-Bar Exercise	Syncopation Set 1
Lesson Two	Syncopation Set 2
Playing quarter notes, quarter rests and half rests in unison	Exercise One
Lesson Three	Exercise Two
Playing quarter notes, quarter rests and half rests independently	Exercise Three
Lesson Four	Exercise Four
Playing eighth notes and quarter notes	
Lesson Five	Exercise Five
Playing dotted eighth/sixteenth notes and quarter notes	Exercise Six
Lesson Six	Exercise Seven
Playing eighth-note triplets and quarter notes 14 16-Bar Exercise	Exercise Eight
Lesson Seven	
Playing eighth-note triplets, eighth notes and quarter notes	Exercise Nine
Lesson Eight	
Playing eighth-note triplets and dotted eighth/sixteenth notes	Lesson One 47   Accented eighth notes 47   28-Bar Exercise 49
Lesson Nine	Lesson Two
Playing sixteenth notes and quarter notes	Accented dotted-eighth/sixteenth notes
Lesson Ten	Lesson Three
Playing sixteenth notes and eighth notes	Accented eighth-note triplets
20-Bar Exercise	36-Bar Exercise
Lesson Eleven	
Playing sixteenth notes and eighth notes	Lesson Four
40-Bar Exercise	Triplets with mixed sticking
Lesson Twelve	Lesson Five
Playing eight notes, eight rests and quarter notes 30 48-Bar Exercise	Accented sixteenth notes 60

٢







Lesson Two

Playing quarter notes, quarter rests and half rests in unison.





Lesson Three

Plaving quarter notes, quarter rests and half rests independently.





16-Bar Exercise










Lesson Four

Playing eighth notes and quarter notes.





Lesson Five

Playing dotted eighth/sixteenth notes and quarter notes.





































Playing eighth-note triplets and dotted eighth/sixteenth notes.





Lesson Nine

Playing sixteenth notes and quarter notes.






Lesson Ten

Playing sixteenth notes and eighth notes.





Lesson Eleven

Playing sixteenth notes and eighth notes.

























**40-Bar Exercise** 




48-Bar Exercise



----

Lesson Twelve

Playing eighth notes, eighth rests and quarter notes.





**48-Bar Exercise** 



**Syncopation Set 1** 

Syncopation occurs when a temporary displacement of the regular metrical accent occurs, causing the emphasis to shift from a strong accent to a weak accent. In the examples below, each pattern (A, B and C) sounds the same, yet is written differently.





The following 48 exercises begin with the 12 rhythms found in Set 1 with new rhythms gradually introduced.









EXERCISE oNe



**Exercise tWo** 



**Exercise ThRee** 



Exercise four



**Exercise five** 



**Exercise siX** 



Exercise seven



**Exercise eight** 



**Exercise nine** 



# Lesson One


Accented eighth notes.

For variety, the *accented notes* on pages 47–63 may be played on the small tom-tom, large tom-tom, cymbals, etc. They may also be used for accented roll studies by buzzing each note. For example:









28-Bar Exercise



### lesson two







28-Bar Exercise



## lesson three













**36-Bar exercise** 



3 <b>1</b> 3 <b>1</b> <b>3</b> <b>4</b> <b>5</b> <b>5</b> <b>5</b> <b>5</b> <b>5</b> <b>5</b> <b>5</b> <b>5</b>	





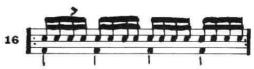



























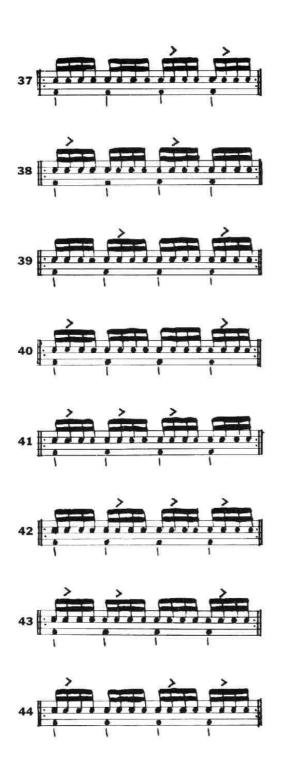


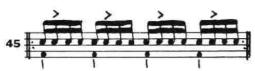



































# **The Ted Reed Drum Catalog**

#### **Progressive Steps to Syncopation** for the Modern Drummer (17308)

Voted 2nd on Modern Drummer's list of 25 Greatest Drum Books in 1993, Progressive Steps to Syncopation for the Modern Drummer is one of the most versatile and practical works ever written for drums. Created exclusively to address syncopation, it has earned its place as a standard tool for teaching beginning drummers syncopation and strengthening reading skills. This book includes many accented eighths, dotted eighths and sixteenths, eighth-note triplets and sixteenth notes for extended solos. In addition, teachers can develop many of their own examples from it.

#### **Drum Solos and Fill-Ins** for the Progressive Drummer

(17309) Book One (17310) Book Two

Featuring exercises which can be played in practice and in actual performances, Drum Solos and Fill-Ins for the Progressive Drummer contains 4-, 8- and 16-bar solos plus fill-ins from several top drummers. This book is designed specifically to help the beginning drum student develop individual technique and musical ability. Special emphasis is placed on introducing students to four-bar solos to improve drum solo skills. It also includes 13 pages of fill-ins. More challenging than Book One, Book Two features solos and fills inspired by one of the world's greatest drummers - Buddy Rich.

#### Syncopation and Rolls for the Drumset (17311)

Syncopation and Rolls for the Drumset presents exercises to help the beginning drummer master the two principal rudiments of alternating single strokes and alternating double strokes or press rolls, controlled at all tempos from very slow (open), to very fast (closed). The book includes various combinations of these two rudiments, in addition to valuable syncopation exercises.

#### Syncopation No. 2 — In the Jazz Idiom for the Drumset (17313)

Five different ways to play eight pages from Progressive Steps to Syncopation for the Modern Drummer. There are five sections, each consisting of the eight solo exercises from pages 37 through 44.

#### **Basic Rhythms for the Club-Date Drummer** (17314)

Basic rhythms for society, Dixieland, Jazz, Waltz, Tango, Bolero, Pachanga, Guaracha, Rumba, Merengue, Samba, La Raspa, Conga, Beguine, Lindy, Charleston, Bossa Nova, etc., and many ethnic dances.

#### **Progressive Steps to Bass Drum Technique** for the Modern Drummer (17315)

Thirty-eight pages of rhythms and solo exercises in 4/4, progressively arranged to give speed, control, endurance and flexibility.

#### Progressive Steps to Bongo and Conga Drum Technique (17316)

Basic rhythms, variations, fill-ins, short solos for the Bolero, Cha-Cha, Merengue, Mambo, Guaracha, Rumba, Modern Jazz, and more.

#### Latin Rhythms for Drums and Timbales (17312)

Basic rhythms, variations, breaks, short solos and fill-ins for the Mambo, Cha-Cha, Merengue, Bolero, Samba, Conga, Beguine, Paso Doble, Tango, Montuno, Calypso and Joropo. Most rhythms are written for the timbales, but may be played on drums, cymbal or cowbell by making simple substitutions.

#### Available at your local music store and emule soon ;)